

# 30° Asymmetrical Beam Antenna

## HORN ANTENNA WITH N-FEMALE CONNECTORS

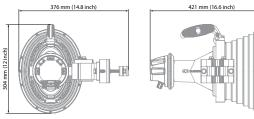
The radiation pattern of 30° Asymmetrical Horn CC Antenna is 30° wide in the azimuth plane and 20° in elevation. Increased gain and high beam efficiency greatly improve coverage planning options.

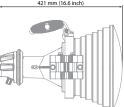
30° Asymmetrical Horn CC Antenna exceeds the traditional patch array sector antennas thanks to the high stability of the radiation pattern throughout the bandwidth of operation. Outstanding noise rejection and precision of the radiation pattern favor the antenna for high-density access point clusters and densely co-located sites. 30° Asymmetrical Horn CC features a pair of N-female connectors ensuring a wide range of radio connectivity.

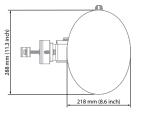
Asymmetrical Horn antennas were awarded WISPA Product of the Year 2019, 2020 and 2021 Awards.

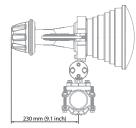


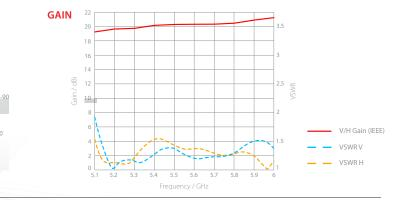
#### **PRODUCT DIMENSIONS**











RF elements® is trademark of RF elements s.r.o., Slovakia. All rights of respective trademark owners reserved. © RF elements 2023

### **TECHNICAL DATA**

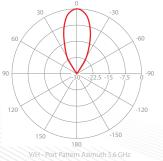
Radio Connection	2x N Female Bulkhead Connector
Antenna Type	Horn
Materials	UV Resistant ABS Plastic, Polycarbonate, HDPE, Aluminium, Stainless Steel
Environmental	IP55
Pole Mounting Diameter	40-80 mm (1.5-3.1 inch) Recommended as close to 80 mm (3.1 inch) as possible
Temperature	-35°C to +60°C (-31°F to +140°F)
Wind Survival	160 km/h (100 mi/h)
Wind Load	72/57 N - Front/Side at 160 km/h (100 mi/h)
Effective Projected Area	592/466 cm <sup>2</sup> - Front/Side (91.8/72.2 in <sup>2</sup> )
Mechanical Adjustment	$\pm$ 20° Elevation, $\pm$ 20° Azimuth
Weight	4.5 kg (10.0 lbs) – single unit* 6.6 kg (14.6 lbs) – single unit incl. package*
Single Unit	Retail Box: 435 × 360 × 250 mm (17.1 × 14.2 × 9.8 inch)*
PERFORMANCE	

Frequency Range	5180 - 6000 MHz
Gain	20.5 dBi
Azimuth Beam Width -3 dB	H 21° / V 21°
Elevation Beam Width -3 dB	H 15° / V 15°
Azimuth Beam Width -6 dB	H 30° / V 30°
Elevation Beam Width -6 dB	H 20° / V 20°
Beam Efficiency	95 %**
Front-to-Back Ratio	35 dB
VSWR Typical	1.5
Polarization	Dual Linear H + V
Impedance	50 Ohm

**ELEVATION PATTERN** 

180

#### **AZIMUTH PATTERN**



ubject to change, \*\*Main beam defined up to first null

1/1 ASYMMETRICAL HORN ANTENNAS Rev 11-2023

14001 This product was produced under the conditions of a certified mana-ment system that meets the requirements of the ISO 9001, ISO 14001 and ISO 45001 standard, while this system was certified by QSCert.

www.rfelements.com